

## **UNIVERSAL DRILLING RIG UH2**

Fully hydraulic universal drilling rigs for all drilling methods









# **HEADQUARTERS**

**E+M** Drilling Technologies GmbH

Köpenicker Allee 123-135 10318 Berlin

Telefon: +49 (0) 30 - 75 65 44 - 0 Fax: +49 (0) 30 - 75 65 44 - 11

Email: info@em-drilling.com Homepage: www.em-drilling.com

## **BRANCH DEP. HOF**

**E+M** Drilling Technologies GmbH

Hofer Straße 19 95030 Hof

Telefon: + 49 (0) 9281 / 14 45 - 0

Telefax: + 49 (0) 92 81 / 14 45 - 518/587

Email: info@em-drilling.com Homepage: www.em-drilling.com





### E+M – A COMPANY RICH IN TRADITION. HIGHEST STANDARDS FOR TOP QUALITY.

From its foundation in 1919, our company has always developed its drilling systems in-house. For many decades, all new and practical experience gained is integrated in the design and production of our drilling technology.

Many national and international drilling companies using E+M systems and equipment for the execution of drilling orders benefit from the advantages offered by our company.






















# TIDY, WELL-ARRANGED. FULL CONTROL FOR A PRECISE WAY OF WORKING.

#### E+M control panel:

Basic settings, auxiliary controls and system monitoring are arranged on the left side.

The control elements and displays for control at the drilling point are located on the right third of the panel. This enables the machine operator to have the machine and the drilling in view and under control.

The uniform arrangement of all control elements is characteristic for all E+M type series. Additional devices like generators or compressors, which are installed on the machine, can be controlled by means of the control panel as well. Hydraulic measurement connections allow for the constant monitoring of drilling data.







# E+M DRILLING SYSTEMS. FLEXIBLE FOR DAILY PRACTICE. A ROD BELL OR A CLAMP HEAD CAN BE COUPLED TO THE TOP DRIVE CONNECTION.

Speeds and torques can be adjusted hydraulically. Downstream change gears increase the range between min. and max. Due to a clearance of up to 100 mm in the top drive direct or indirect flush drilling can be performed. The top drive and the drilling cable winch are decisive factors for the versatile application of the universal drilling systems from Hof on the Saale.

- 1) The top drive enables the drilling cable, hydraulically.
- 2) The high overturning torque at the top drive allows for a fast handling of the drill rods.





Revolutions per minute	max. 300 min <sup>1</sup>		
Torque	max. 14.200 Nm		
Stroke	8.000 mm		















# E+M PIGGYBACK: NOTHING IS MISSING. FROM WINCHES, MUD PUMPS, COMPRESSOR TO MAINTENANCE LADDERS – EVERYTHING IS MOUNTED IN A FUNCTIONAL WAY.

Almost countless details contribute to a trouble-free and long-term operation of the E+M drilling systems. Emphasis has always been placed on detailed work during finishing the systems. This is in evidence in each completion of a system. These details have proven themselves in drilling work for many years. Thus, only one adequately equipped universal drilling system allows for the performance of many drilling tasks.

- 1) Stability around the drilling site and force transmission into the soil.
- 2) The mast cap and the swivel arm are hydraulically secured in working position.
- 3) Capability of connecting additional equipment like a mud pump or compressor.











### **FULLY HYDRAULIC DRILLING MAST – FROM A TO Z.**

From the swivel arm to the gripper – all functions can be precisely controlled from the control panel. For this, a good visibility is essential – even when it is raining or cold. The high performance density of the hydraulic system allows for small and rugged control and drive components. This also applies to the components mounted on the platform. At E+M performance distribution is a matter of experience.






















## E+M INSIGHT







# =+

### **Drilling Accessories**



Three-legged trestle with striking mechanism and winch for the education of well borers in Rostrup (Bau ABC)



Halogen lights



Central lubrication unit



Weather-proof housing



Tension meter




Casing rotator up to Ø 445 mm



Heating jacket for piston pump




Compressors / Generators



Rod bell



Recording instrument for tension meter



Striking mechanism



Discharge hose, freely suspended



Rod clamp / Casing clamp



Oscillating tubing machine up to Ø 832 mm



Auxiliary heating



Centrifugal pump







### **OVERVIEW - TECHNICAL DATA**

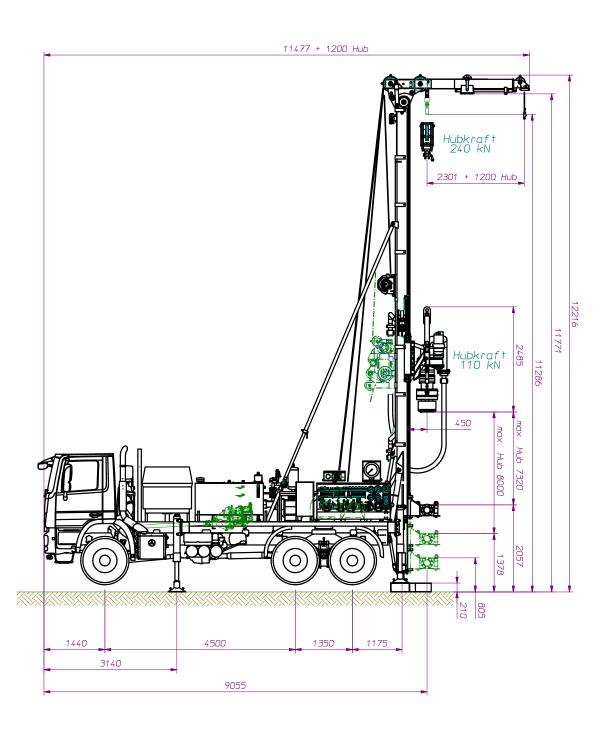
Construction series		UH2	UH3	UH4
Derrick with hydraulic feeding unit				
	nm1	11.770	11.600	11.900
•	nm]	8.000	7.600	7.600
	kN1	50	75	80
	kN]	110	150	200
Hook load max.	kN]	240	320	500
	nm]	-	3.000	5.000
Auxiliary extension			0.000	
•	nm]	1.200	1.200	1.200
	kN]	20	50	40
Top drive / power swivel			- 00	-
<u> </u>	Vm]	14.200	21.000	30.000 / 51.000
Revolutions per minute max. [min	n-1]	300	320	367/140
Clearance max. [n	nm]	100	123	140
Tilting / swivelling angle max.	[°]	70	85/102	85/106
	Vm]	36	59	59
Drilling cable winch, hydraulic, traction force max.	kN]	120	80	125
	kN]	20	20	20
Auxiliary cable winch, hydraulic, traction force max.	kN]	25	30	30
Rod screwing device				
Rod bell, mechanical Ø max. [n	nm]	200	250	250
Clamp head, hydraulic Ø max. [n	nm]	200	200	200
Rod clamp, hydraulic				
Clearance, opened / closed Ø max. [n	nm]	700-300	1.150-300	1.450-330
Collet Ø max. [n	nm]	254	273	324
Casing clamp, hydraulic		possible		
Clearance, opened / closed Ø max. [n	nm]	-	1.150-420	-
Collet Ø max. [n	nm]	-	419	-
Break tong, hydraulic				
Collet Ø max [n	nm]	273	273	273
Breaking force max. [N	Nm]	34.000	34.000	34.000
Rotary casing rotator,/-machine, hydraulic		possible	possible/possible	possible/possible
	N/i]	6/40	-	-
Mud pumps, delivery rate / pressure max. [L/min] / [k	oar]	450/40	750/20	750/20
Compressors / generators		possible/possible	possible/possible	possible/possible
Carrier vehicle / Chassis  The types 6x4 or 8x8 are possible.				

All values are maximum values. These and the equipment elements are options. They also can exclude each other.









E+M Drilling Technologies GmbH Hauptverwaltung Köpenicker Allee 123 -135 D-10318 Berlin - Germany

Niederlassung Hof Hofer Straße 19 D-95030 Hof - Germany www.em-drilling.com